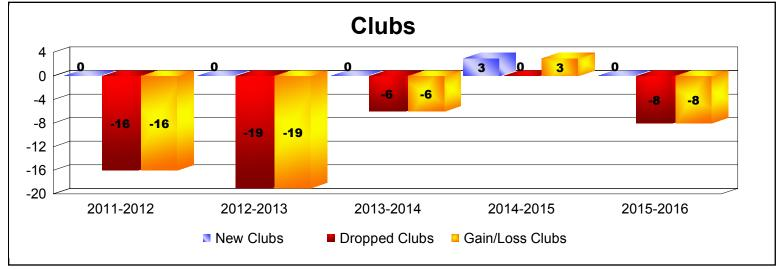
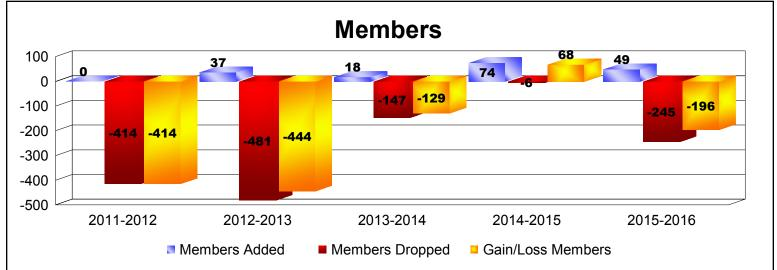
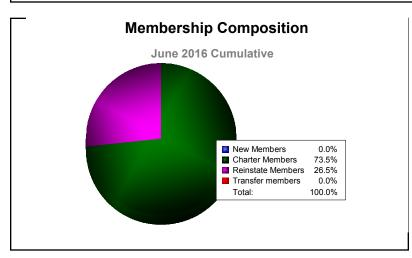
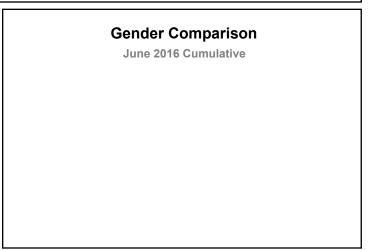
Disbanded DistrictsAs of June 2016 Cumulative

Year	New Clubs	Dropped Clubs	Gain/ Loss Clubs	New Members	Charter Members	Reinstate Members	Transfer Members	Total Member Added	Total Members Dropped	Gain/ Loss Members
2011-2012	0	-16	-16	0	0	0	0	0	-414	-414
2012-2013	0	-19	-19	18	2	11	6	37	-481	-444
2013-2014	0	-6	-6	18	0	0	0	18	-147	-129
2014-2015	3	0	3	14	60	0	0	74	-6	68
2015-2016	0	-8	-8	0	36	13	0	49	-245	-196
Average	1	-10	-9	10	20	5	1	36	-259	-223









MBR0065 Page 1 of 1 9/15/2016 10:43:16AM